STUDENT FEEDBACK ANALYSIS REPORT FOR SEMESTER 3 (BATCH 2018-20)

(Mid. Semester)

1. INTRODUCTION

Student's feedback is taken for all batches at the mid semester and end of the semester and by the Batch-in-Charge to get a student perspective on the requirements in the class, subject and the curriculum in general as it helps the faculty to design their teaching methods in a way that can be more helpful and beneficial to students as well as it helps the organization to better plan the subjects offered, faculties to be allotted, add on trainings to be given besides getting their views on the different departments of the organization.

2. METHOD

The feedback was taken by circulating a Google form with all students at the end of the Semester 3 conducted for PGDM batch 2018-20.

Through the feedback form thus circulated each student was asked to rate each faculty that taught him/her during the Semester on a scale of 1 to 4 on the following parameters:

- 1. Teaching Methodology
- 2. Language/Voice Clarity
- 3. Behavior with Students
- 4. Interaction with students during the class
- 5. Use of business relevant concepts while explaining concepts

The students were asked to rate the faculty on above parameters on a scale of 1 to 4. For better clarity and uniformity in responses the students were given what each number on the scale denote for the surveyor. The detailed scale is given below:

- 1 for Poor
- 2 for Average
- 3 for Good
- 4 for Very Good

3. SAMPLE FORM: You can find question as seen by the students in the picture below.

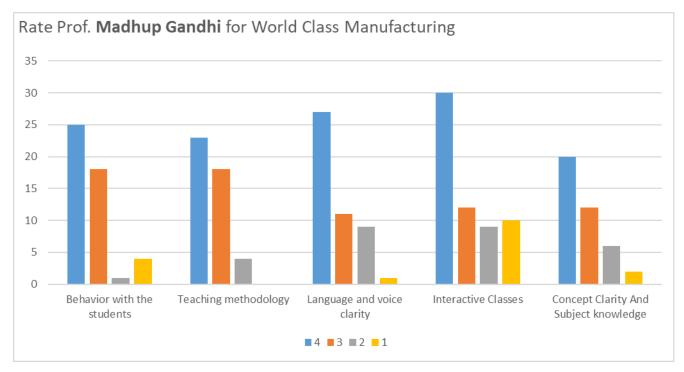
Rate Madhup Gandhi Sir for Operations & Supply chain Management: *				
	4	3	2	1
Behavior with the s	\bigcirc	\bigcirc	\bigcirc	\bigcirc
Teaching methodo	\bigcirc	\bigcirc	\bigcirc	\bigcirc
Language and voic	\bigcirc	\bigcirc	\bigcirc	\bigcirc
Interactive Classes	\bigcirc	\bigcirc	\bigcirc	\bigcirc
Concept Clarity An	\bigcirc	\bigcirc	\bigcirc	\bigcirc

4. SUMMARY

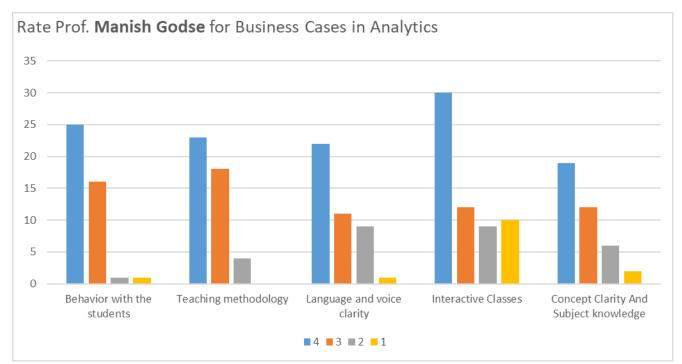
There were 6 sections for the SEM 3 batch 2018-20. At an average strength of each section being 30, the total strength of the Semester 3 batch 2018-20 was 180. 75.55% students filled the feedback form. List of professors and graph of feedback of respective professor is given below.

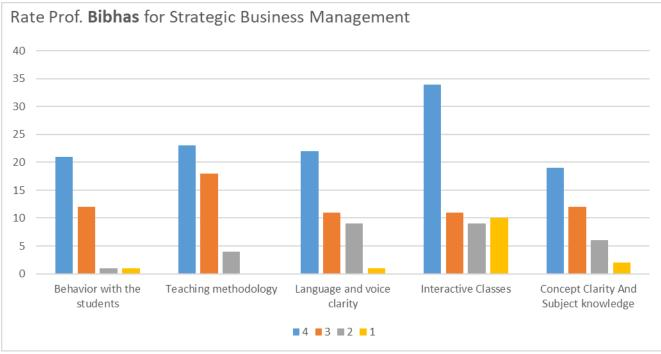
Common Subject

Prof. Madhup Gandhi: With overall rating of 3.27 Prof. Madhup sir was well received by the students. Madhup sir was rated **good** by the student community.



Prof. Manish: With overall rating of 3.29 Prof. Manish sir was well received by the students. Manish sir was rated **good** by the student community.

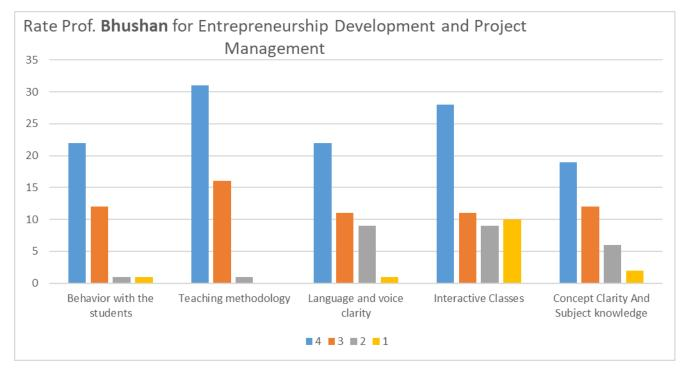




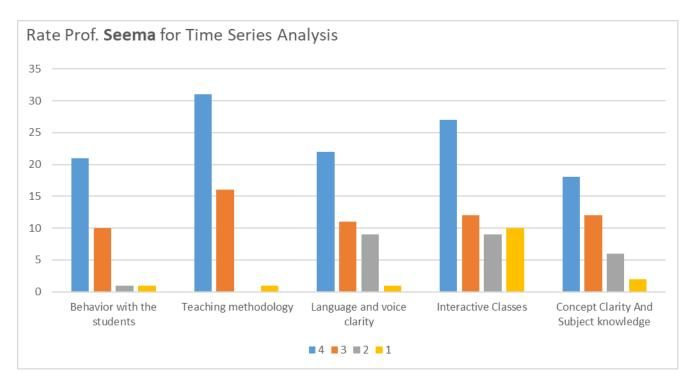
Prof. Bibhas: With overall rating of 3.3 Prof. Bibhas sir was well received by the students. Bibhas sir was

rated **good** by the student community.

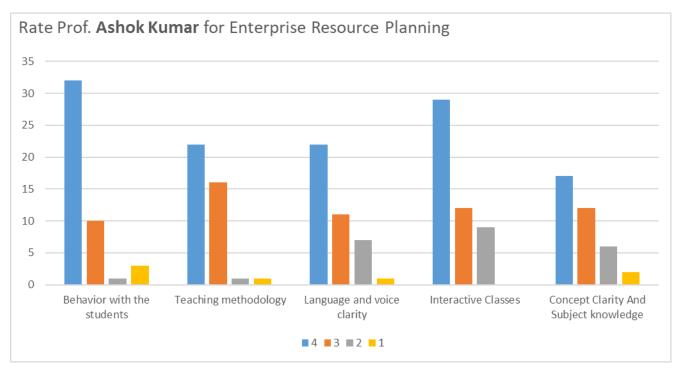
Prof. Bhushan: With overall rating of 3.32 Prof. Bhushan sir was well received by the students. Bhushan sir was rated **good** by the student community.



Prof. Seema: With overall rating of 3.31 Prof. Seema ma'am was well received by the students. Seema ma'am was rated **good** by the student community.

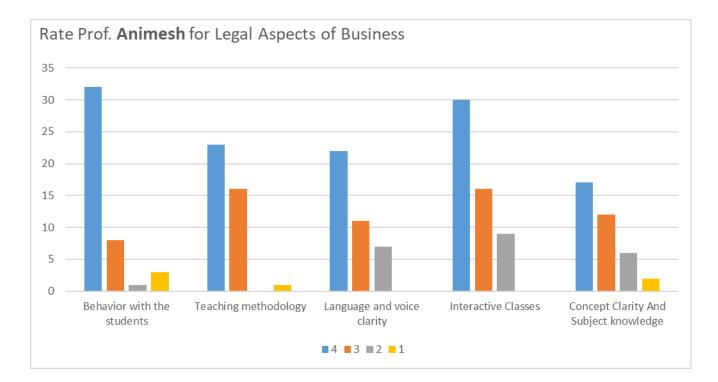


Prof. Ashok kumar: With overall rating of 3.38 Prof. Ashok sir was well received by the students. Ashok sir was rated **good** by the student community.

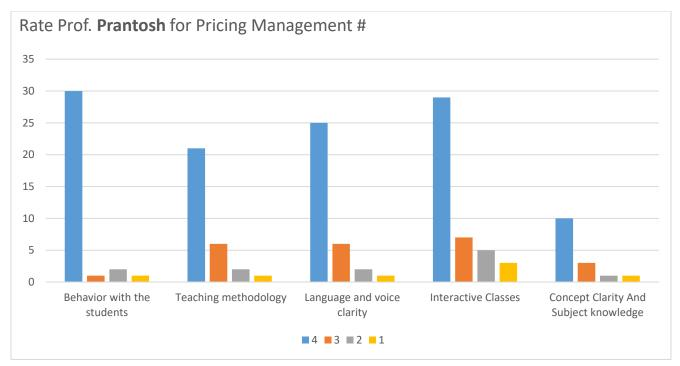


Marketing

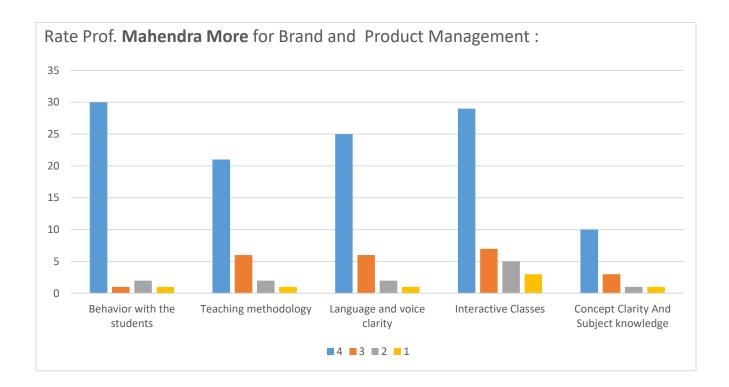
Prof. Animesh: With overall rating of 3.4 Prof. Animesh sir was well received by the students. Animesh sir was rated **good** by the student community.



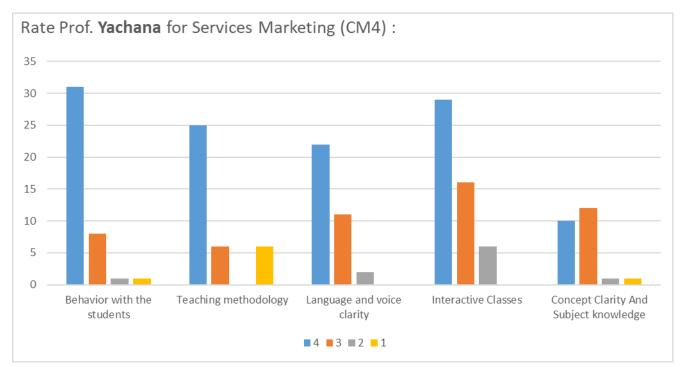
Prof. Prantosh: With overall rating of 3.49 Prof. Prantosh sir was well received by the students. Prantosh sir was rated **good** by the student community.



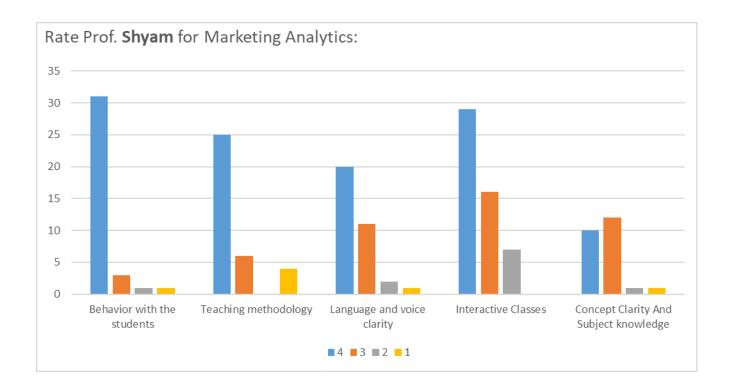
Prof. Mahendra More: With overall rating of 3.55 Prof. Amol sir was well received by the students. Amol sir was rated **good** by the student community.



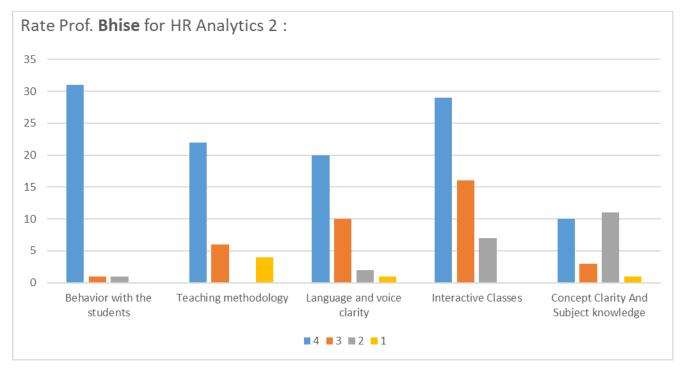
Prof. Yachana: With overall rating of 3.48 Prof. Yachana ma'am was well received by the students. Yachana ma'am was rated **good** by the student community.



Prof. Shyam Nair: With overall rating of 3.5 Prof. Shyam sir was well received by the students. Shyam sir was rated **good** by the student community.

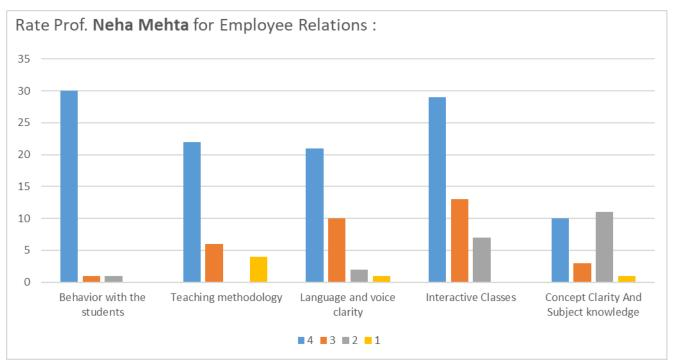


Human Resource

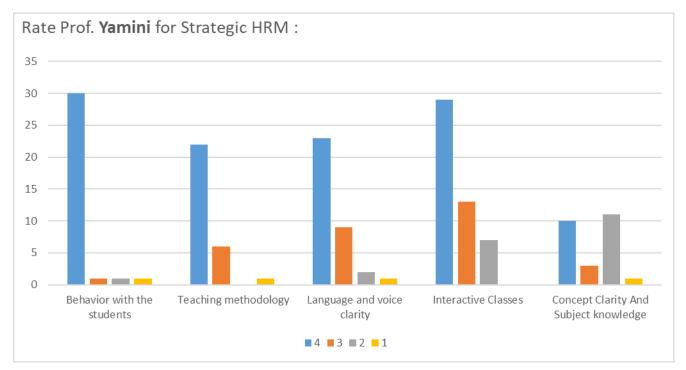


Prof. Rajshree Bhise: With overall rating of 3.42 Prof. Rajshree ma'am was well received by the students. Rajshree ma'am was rated **good** by the student community.

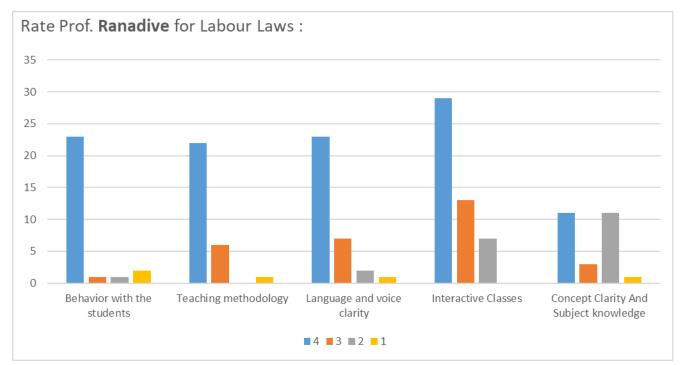
Prof. Neha Mehta: With overall rating of 3.43 Prof. Neha ma'am was well received by the students. Neha ma'am was rated **good** by the student community.



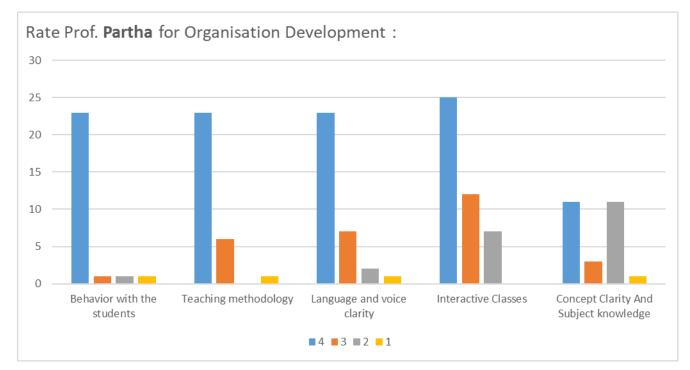
Prof. Yamini: With overall rating of 3.47 Prof. Yamini ma'am was well received by the students. Yamini ma'am was rated **good** by the student community.



Prof. Ranadive: With overall rating of 3.46 Prof. Ranadive sir was well received by the students. Randive sir was rated **good** by the student community.

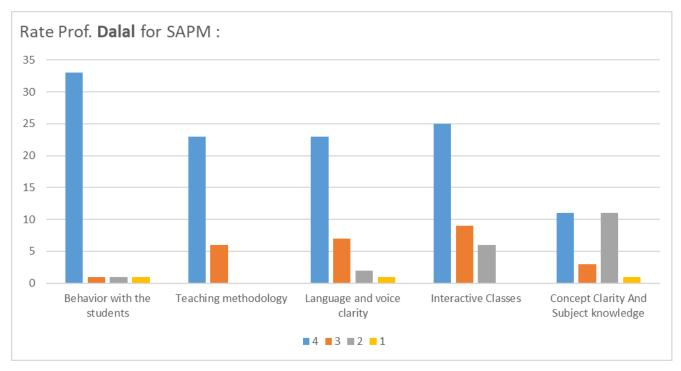


Prof. Partha: With overall rating of 3.47 Prof. Partha sir was well received by the students. Partha sir was rated **good** by the student community.

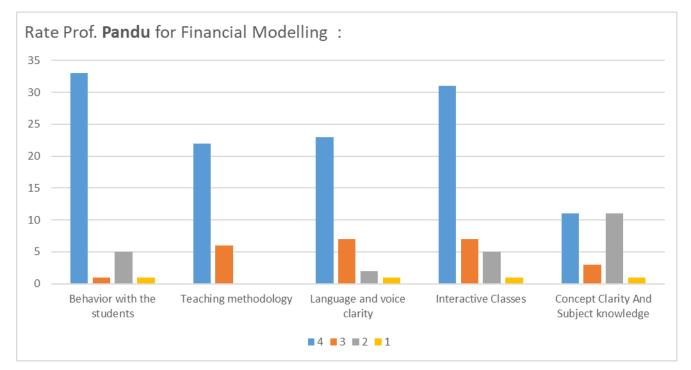


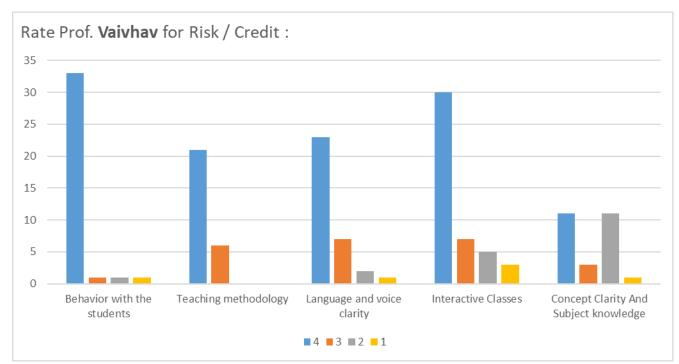
Finance

Prof. Bharat Dalal: With overall rating of 3.52 Prof. Bharat sir was well received by the students. Bharat sir was rated **good** by the student community.



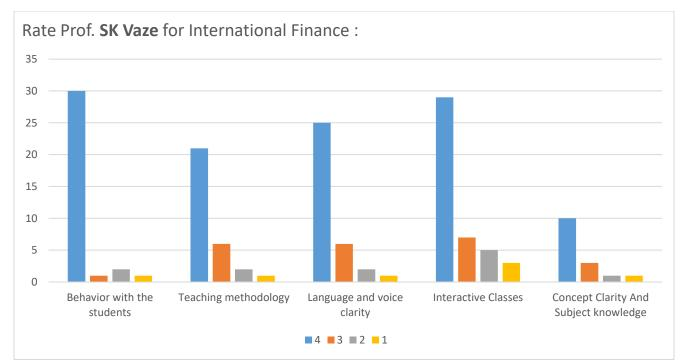
Prof. Pandu Gowdara: With overall rating of 3.5 Prof. Pandu sir was well received by the students. Pandu sir was rated **good** by the student community.

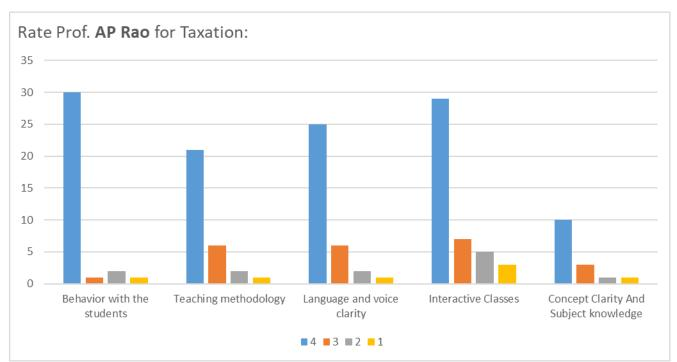




Prof. Vaibhav: With overall rating of 3.5 Prof. Vaibhav sir was well received by the students. Vaibhav sir was rated **good** by the student community.

Prof. S. K. Vaze: With overall rating of 3.45 Prof. Vaze sir was well received by the students. Vaze sir was rated **good** by the student community.





Prof. A. P. Rao: With overall rating of 3.57 Prof. Rao sir was well received by the students. Rao sir was rated **good** by the student community.

5. Findings:

As PIBM focuses on students' overall growth and developing their competencies so that they can perform well in the professional world. To ensure the same, PIBM follows a rigorous recruitment process and faculty finalization for the subjects, but students' feedbacks help faculty and the institute to understand points of improvement in terms of different aspects of teaching and training.

As the Mid Sem Feedback helps to understand students' requirements of Remedial sessions and all other requirements to understand the subject better, Mid Sem feedback is required. The overall average rating is 3.29 out of 4 which is good and provides us the clarity that the respected faculty taught them well in the class.

