# STUDENT FEEDBACK ANALYSIS REPORT FOR SEMESTER 2 (BATCH 2018-20)

(Mid. Semester)

## 1. INTRODUCTION

Student's feedback is taken for all batches at the mid semester and end of the semester and by the Batch-in-Charge to get a student perspective on the requirements in the class, subject and the curriculum in general as it helps the faculty to design their teaching methods in a way that can be more helpful and beneficial to students as well as it helps the organization to better plan the subjects offered, faculties to be allotted, add on trainings to be given besides getting their views on the different departments of the organization.

## 2. METHOD

The feedback was taken by circulating a Google form with all students at the end of the Semester 2 conducted for PGDM batch 2018-20.

Through the feedback form thus circulated each student was asked to rate each faculty that taught him/her during the Semester on a scale of 1 to 4 on the following parameters:

- 1. Teaching Methodology
- 2. Language/Voice Clarity
- 3. Behavior with Students
- 4. Interaction with students during the class
- 5. Use of business relevant concepts while explaining concepts

The students were asked to rate the faculty on above parameters on a scale of 1 to 4. For better clarity and uniformity in responses the students were given what each number on the scale denote for the surveyor. The detailed scale is given below:

- 1 for Poor
- 2 for Average
- 3 for Good
- 4 for Very Good

**3. SAMPLE FORM:** You can find question as seen by the students in the picture below.

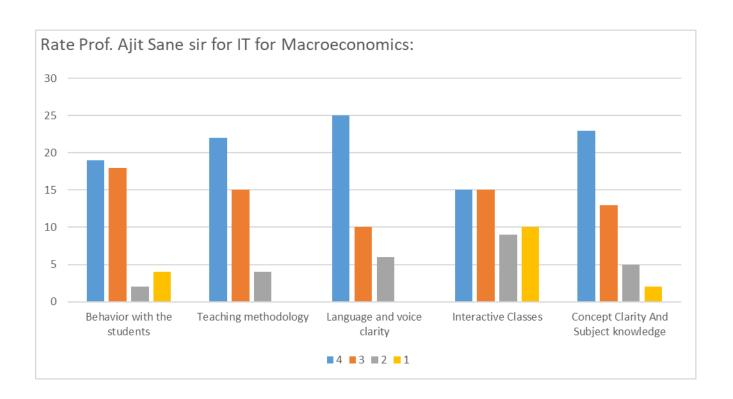
Rate Madhup Gandhi Sir for Operations & Supply chain Management: *				
	4	3	2	1
Behavior with the s	$\circ$	$\circ$	$\circ$	$\circ$
Teaching methodo	$\circ$	$\circ$	$\circ$	$\circ$
Language and voic	$\circ$	$\circ$	$\circ$	$\circ$
Interactive Classes	$\circ$	$\bigcirc$	$\circ$	$\circ$
Concept Clarity An	$\bigcirc$	$\circ$	$\circ$	$\circ$

## 4. SUMMARY

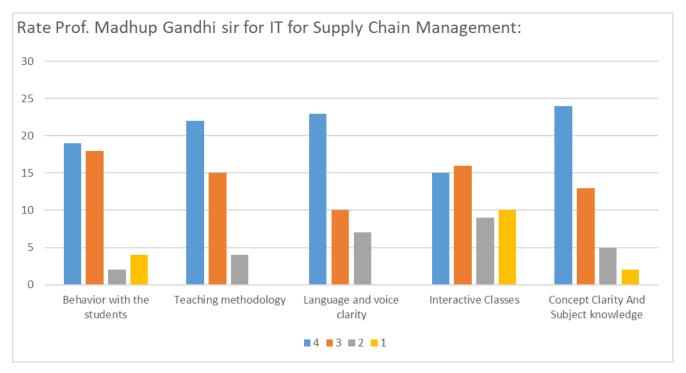
There were 6 sections for the SEM21 batch 2018-20. At an average strength of each section being 30, the total strength of the Semester 2 batch 2018-20 was 180. 75.55% students filled the feedback form. List of professors and graph of feedback of respective professor is given below.

# **Common Subject**

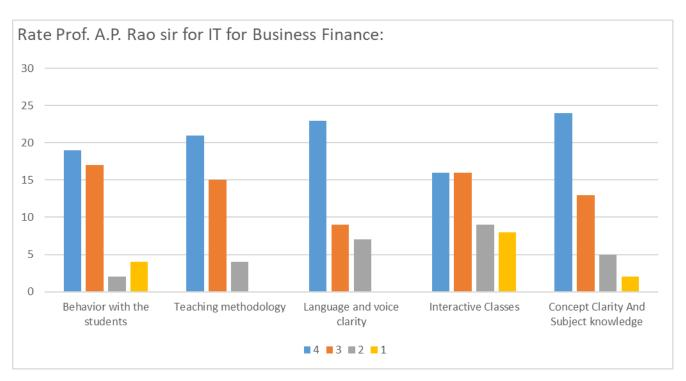
**Prof. Ajit Sane:** With overall rating of 3.61 Prof. Ajit sir was very well received by the students. Ajit sir was rated **good to very good** by the student community.



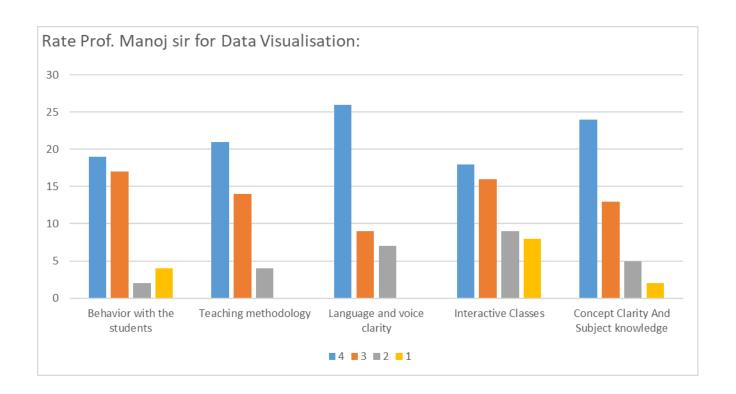
**Prof. Madhup Gandhi:** With overall rating of 3.48 Prof. Madhup sir was well received by the students. Madhup sir was rated **good** by the student community.



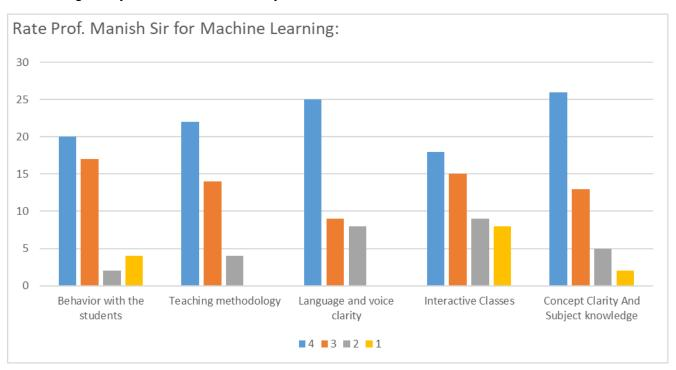
**Prof. Rao:** With overall rating of 3.51 Prof. Rao sir was very well received by the students. Rao sir was rated **good** by the student community.



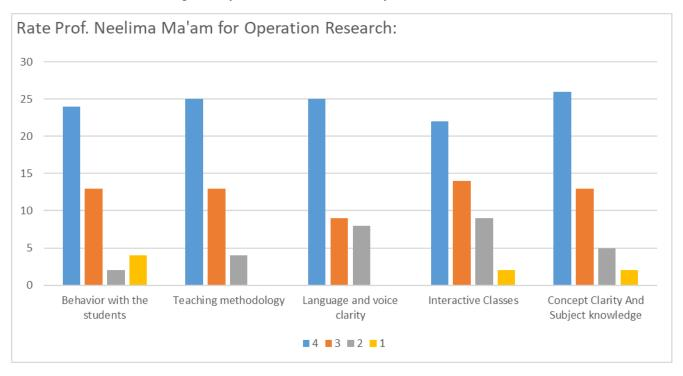
**Prof. Manoj:** With overall rating of 3.26 Prof. Manoj sir was well received by the students. Manoj sir was rated **good** by the student community.



**Prof. Manish:** With overall rating of 3.26 Prof. Manish sir was well received by the students. Manish sir was rated **good** by the student community.

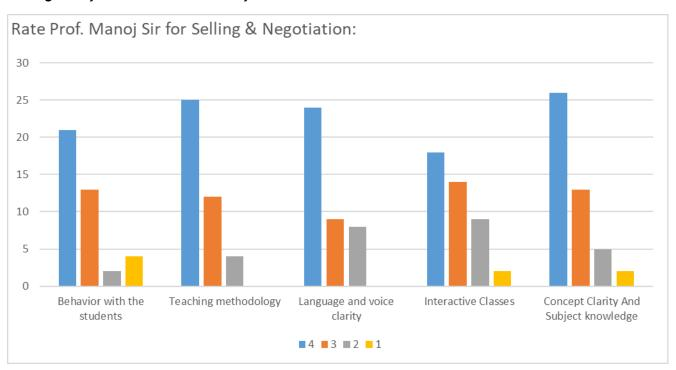


**Prof. Neelima:** With overall rating of 3.35 Prof. Neelima ma'am was very well received by the students. Neelima ma'am was rated **good** by the student community.

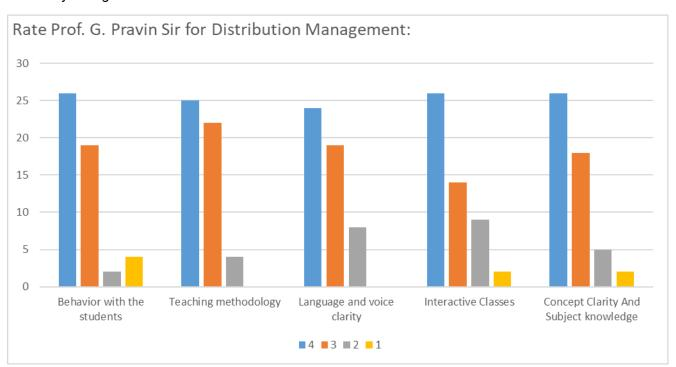


# Marketing

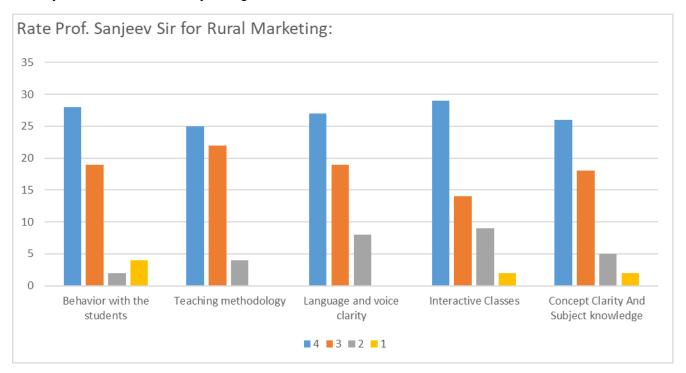
**Prof. Manoj:** With overall rating of 3.33 Prof. Manoj sir was well received by the students. Manoj sir was rated **good** by the student community.



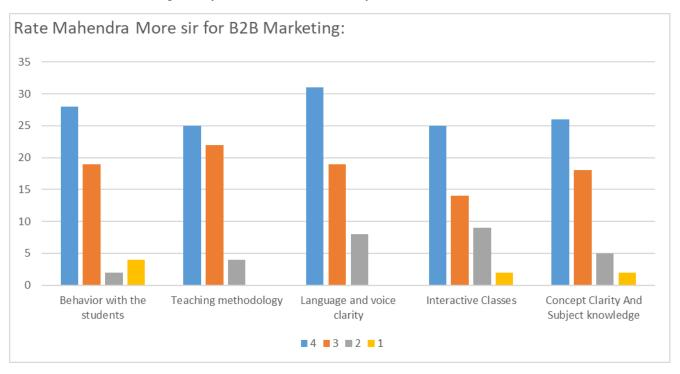
**Prof. G. Pravin:** With overall rating of 3.32 Prof. G. Pravin sir was very well received by the students. G. Pravin sir was rated **good** by the student community. Pravin sir is amongst the top 3 Faculty on the basis of faculty rating of the students.



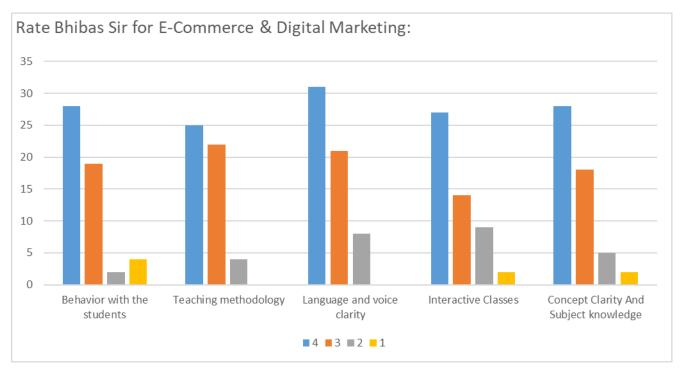
**Prof. Sanjeev Kulkarni:** With overall rating of 3.34 Prof. Sanjeev sir was very well received by the students. Sanjeev sir was rated **good to vary good** by the student community. Sanjeev sir is amongst the top 3 Faculty on the basis of faculty rating of the students.



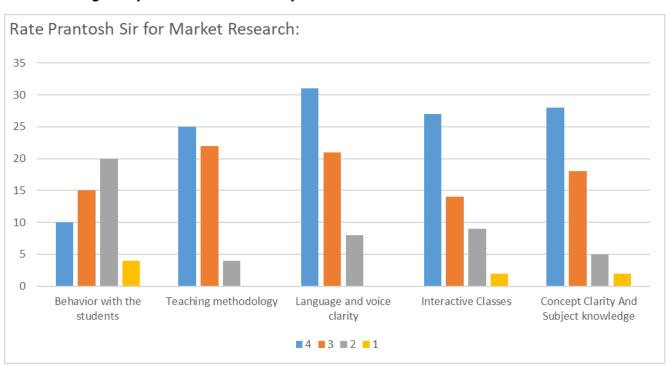
**Prof. Mahendra More:** With overall rating of 3.34 Prof. Mahendra sir was well received by the students. Mahendra sir was rated **good** by the student community.



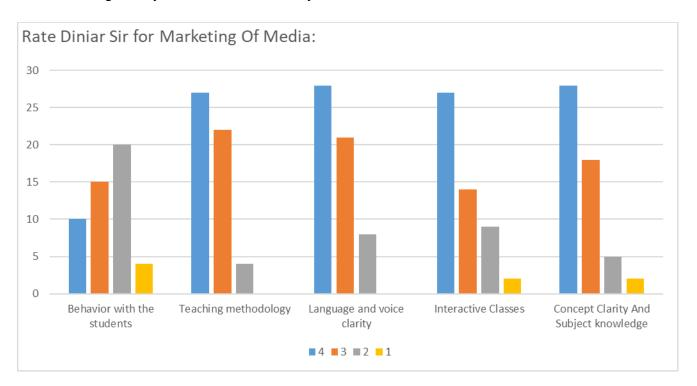
**Prof. Bibhas:** With overall rating of 3.35 Prof. Bibhas sir was well received by the students. Bibhas sir was rated **good** by the student community.



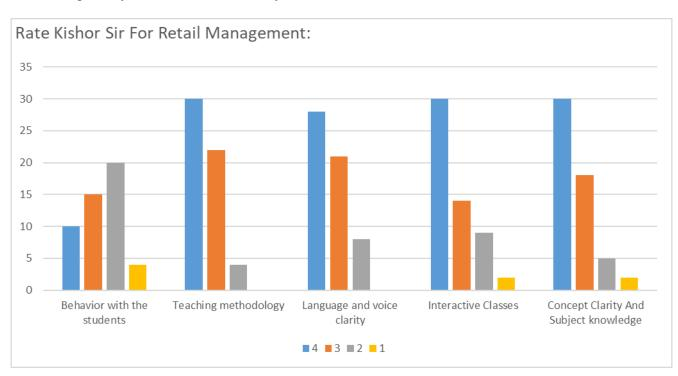
**Prof. Prantosh:** With overall rating of 3.21 Prof. Prantosh sir was well received by the students. Prantosh sir was rated **good** by the student community.



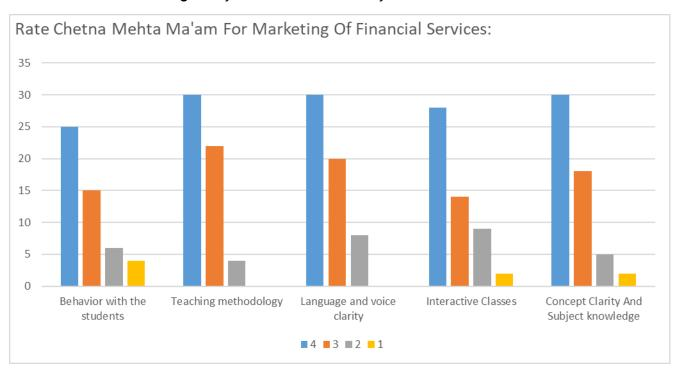
**Prof. Diniar Patel:** With overall rating of 3.20 Prof. Diniar sir was very well received by the students. Diniar sir was rated **good** by the student community.



**Prof. Raj Kishor:** With overall rating of 3.22 Prof. Raj Kishor sir was well received by the students. Raj sir was rated **good** by the student community.

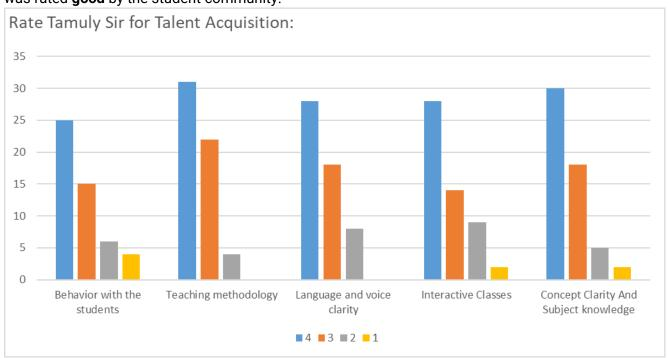


**Prof. Chetna Mehta:** With overall rating of 3.34 Prof. Chetna ma'am was well received by the students. Chetana ma'am was rated **good** by the student community.

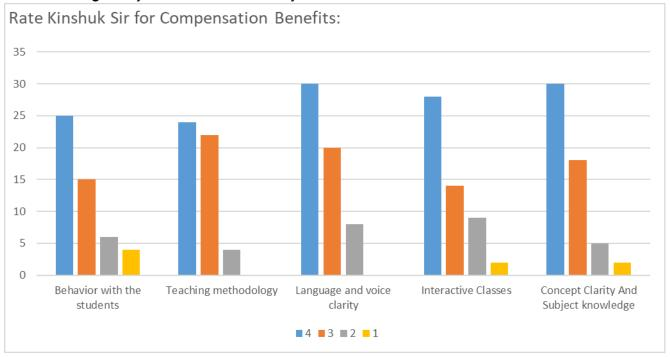


## **Human Resource**

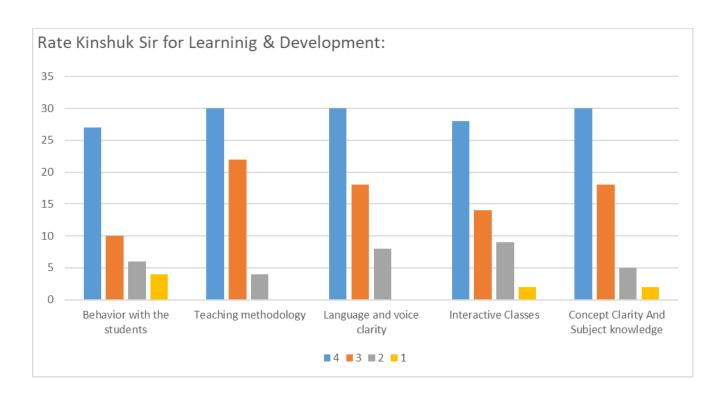
**Prof. Tamuly:** With overall rating of 3.34 Prof. Tamuly sir was well received by the students. Tamuly sir was rated **good** by the student community.



**Prof. Kingshuk:** With overall rating of 3.57 Prof. Kingshuk sir was well received by the students. Kingshuk sir was rated **good** by the student community.

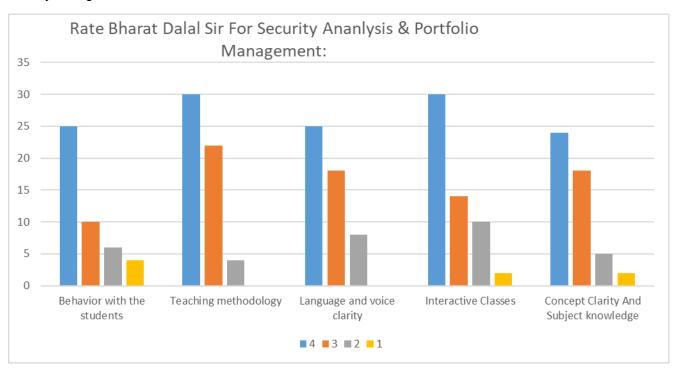


**Prof. Kingshuk:** With overall rating of 3.35 Prof. Kingshuk sir was well received by the students. Kingshuk sir was rated **good** by the student community.

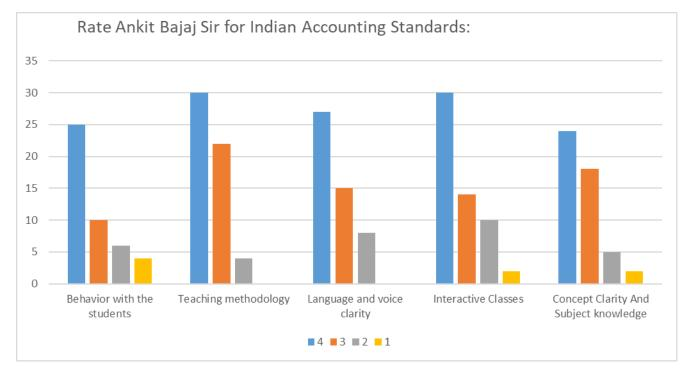


#### **Finance**

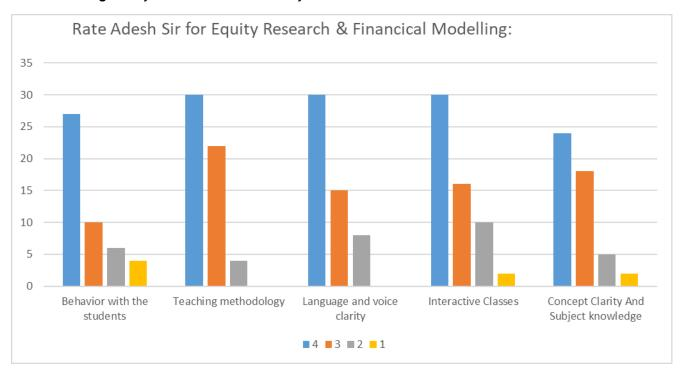
**Prof. Bharat Dalal:** With overall rating of 3.32 Prof. Bharat sir was well received by the students. Bharat sir was rated **good** by the student community. Dalal sir is amongst the top 3 Faculty on the basis of faculty rating of the students.



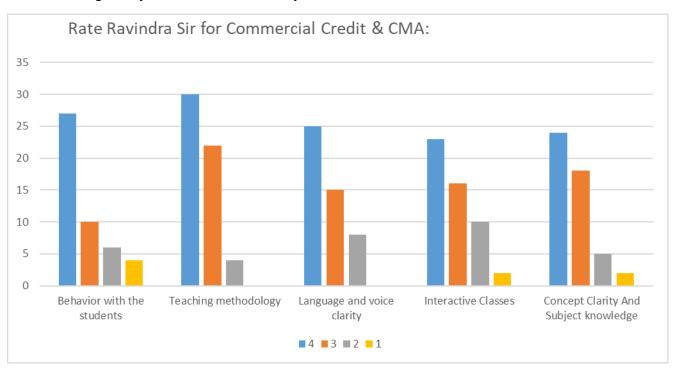
**Prof. Ankit Bajaj:** With overall rating of 3.33 Prof. Ankit sir was well received by the students. Ankit sir was rated **good** by the student community.



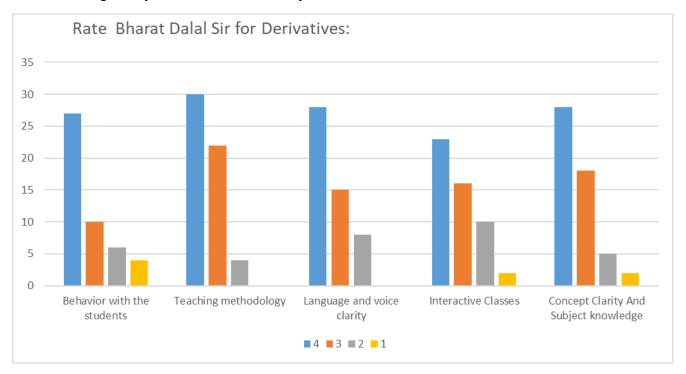
**Prof. Adesh Doifode:** With overall rating of 3.34 Prof. Adesh sir was well received by the students. Adesh sir was rated **good** by the student community.



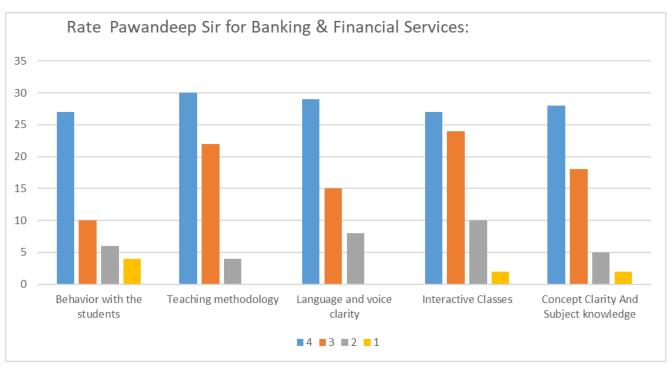
**Prof. Ravindra:** With overall rating of 3.31 Prof. Ravindra sir was well received by the students. Ravindra sir was rated **good** by the student community.



**Prof. Bharat Dalal:** With overall rating of 3.33 Prof. Bharat sir was well received by the students. Bharat sir was rated **good** by the student community.



**Prof. Pawandeep:** With overall rating of 3.34 Prof. Pawandeep sir was well received by the students. Pawandeep sir was rated **good** by the student community.



## 1. Findings:

As PIBM focuses on students' overall growth and developing their competencies so that they can perform well in the professional world. To ensure the same, PIBM follows a rigorous recruitment process and faculty finalization for the subjects, but students' feedbacks help faculty and the institute to understand points of improvement in terms of different aspects of teaching and training.

As the Mid Sem Feedback helps to understand students' requirements of Remedial sessions and all other requirements to understand the subject better, Mid Sem feedback is required. The overall average rating is 3.19 out of 4 which is good and provides us the clarity that the respected faculty taught them well in the class.

